FFY 2025-2027

DISADVANTAGED BUSINESS ENTERPRISE (DBE) GOAL METHODOLOGY for



With Assistance From



April 2025

METHODOLOGY for Establishing the FFY 2025–2027 Overall Disadvantaged Business Enterprise (DBE) Goal for:

Airport Sponsor: City of Tallahassee

Airport: <u>Tallahassee International Airport</u>

DBELO: Ms. LaTanya Raffington, Senior Coordinator

Tallahassee-Leon County Office of Economic Vitality

Minority, Women, & Small Business Enterprise (MWSBE) Division

315 S. Calhoun Street, Suite 450

Tallahassee, Florida 32301

(850) 891 - 6500

LRaffington@OEVforBusiness.org

I. Detailed Methodology: Specific Steps

A. Amount of Goal

The Airport's overall DBE goal for FFY 2025-2027, for the federal financial assistance it will expend in USDOT-assisted contracts, is the following:

Overall Goal:	9.34%	FFY 2025 Goal	<u>9.41%</u>
Race-Neutral:	<u>0.00%</u>	FFY 2026 Goal	<u>11.19%</u>
Race-Conscious:	9.34%	FFY 2027 Goal	<u>1.74%</u>

Given the amount of USDOT-assisted contracts that the Airport expects to let from FY 2025-2027, which is approximately \$36,647,649, this means that the Airport has set a goal of expending approximately \$3,421,084 with DBEs during this period.

B. Determination of the Market Area of the study

The normal market area was based on discussions with Airport staff and an assessment of bidders from similar recent projects. Specifically, the market area is based on where the substantial majority of bidders, both successful and unsuccessful are located and where the substantial majority of funding was spent as illustrated in **Table 1** below:

Table 1: Tallahassee International Airport Market Area

County	Bidders	Percent of Bidders	Dollars	Percent of dollars
Escambia	2	25.0%	\$23,846,205	83.4%
Gadsden	3	37.5%	\$4,181,000	14.6%
Leon	3	37.5%	\$555,540	1.9%
Market Area	8	100.0%	\$28,582,745	100.0%
Other	0	0.0%	-	-
Total	8	100.0%	\$28,582,745	100.0%

C. Determination of relevant NAICS codes

For the next three-year period of FY 2025, 2026, and 2027, eleven (11) projects are anticipated to be developed with federal funding. They are:

- 1. Advanced Air Mobility Planning Study
- 2. Air Carrier Apron Improvements
- 3. Airport Energy Efficient Assessment
- 4. In-Line Baggage Screening System Modifications
- 5. Terminal Modernization Restroom Renovations
- 6. Terminal Modernization Elevator & Air Handler Improvements
- 7. North Apron Improvements & State Aviation Hangar Development
- 8. Terminal Front Entrance Pedestrian & Traffic Safety Improvements
- 9. Taxiway Bravo Rehabilitation Phase 2 Construction (B6-B1)
- 10. Airport Security Improvements (Technology)
- 11. Terminal Passenger Loading Bridge Replacement (A5/A6)

Based on detailed information provided by the Airport concerning these proposed federal projects for the period, a list of NAICS codes corresponding to each project and major subcomponents within each project was developed. This is shown below in Table 2.

Table 2a: Tallahassee International Airport FFY 2025 Projects & Activities by NAICS Codes

FFY	PROJECT	ACTIVITY	NAICS
	Advanced Air Mobility Planning Study	Planning	541611
		Highway & Street	237310
		Electrical	238210
	Air Carrier Apron Improvements	Site Prep	238910
		Engineering	541330
		Geotechnical Testing	541380
	Airport Energy Efficiency Assessment	Planning	541611
		Building Construction	236220
		Electrical Contractors	238210
		Drywall and Insulation	238310
	In-Line Baggage Screening System	Contractors	230310
FFY	Modifications	Other Building Equipment	238290
2025		Contractors	200200
-020		Conveyor and Conveying	333922
		Equipment Manufacturing	
		Building Construction	236220
		Plumbing, HVAC	238220
		Electrical Contractors	238210
		Drywall	238310
	Terminal Modernization - Restroom	Finish Carpentry	238350
	Renovations	Contractors	200000
		Other Building Finish	238990
		Contractors	
		Architectural Services	541310
		Engineering Services	541330

		Building Construction	236220
		Electrical Contractors	238210
		Plumbing, HVAC	238220
		Drywall and Insulation	
		Contractors	238310
	Terminal Modernization Elevator & Air Handler Improvements	Other Building Equipment Contractors	238290
		Elevator and Moving Stairway Manufacturing	333921
		Architectural Services	541310
		Engineering Services	541330
		Highway & Street	237310
	North Apron Improvements and State	Electrical Contractors	238210
	Aviation Hangar Development	Site Prep	238910
	Attation hangar bevelopment	Engineering Services	541330
		Geotechnical Testing	541380
		Building Construction	236220
		Highway & Street	237310
	Terminal Front Entrance Pedestrian &	Electrical Contractors	238210
	Traffic Safety Improvements	Site Prep	238910
		Engineering Services	541330
		Landscaping	561730
		Water & Sewer Line	237110 237310
		Highway & Street Electrical Contractors	238210
FFY	Taxiway Bravo Rehabilitation Phase 2	Site Prep	238910
2026	Construction (B6-B1)	Engineering Services	541330
		Geotechnical Testing	541380
		Landscaping	561730
		Electrical Contractors	238210
	Airport Security Improvements	Engineering Services	541330
	(Technology	Computer Systems Design Services	541512
		Building Construction	236220
FFY		Electrical Contractors	238210
2027		Drywall and Insulation	238310
	Terminal Passenger Loading Bridge	Contractors	200010
	Replacement (A5/A6)	Other Building Equipment Contractors	238290
		Elevator and Moving Stairway Manufacturing	333921

SOURCE: Tallahassee International Airport

A. Determination of Relative Availability of DBEs in Market Area, Compared to all Firms

The next step is to conduct an analysis of relative availability of DBEs in the Tallahassee International Airport (TLH) market area for each of these projects to obtain the Step 1 DBE Goal. This is shown in Tables 3a-3i.

Table 3a: DBEs—Tallahassee International Airport by Relevant NAICS Codes—FY 2025 Advanced Air Mobility Planning Study

Activity	NAICS CODES	DBE Firms	All Firms	% of DBE Firms Available	NAICS Dollars	DBE Dollars
Planning	541611	6	221	2.71%	\$200,000	\$5,420
	Total \$200,000					
	2.71%					

SOURCES:

- 1. 2022 County Business Patterns, U.S. Census Bureau.
- Florida UCP DBE Directory, September 2024.

Table 3b: DBEs—Tallahassee International Airport by Relevant NAICS Codes—FY 2025 Air Carrier Apron Improvements

Activity	NAICS CODES	DBE Firms	All Firms	% of DBE Firms Available	NAICS Dollars	DBE Dollars
Highway & Street	237310	3	18	16.67%	\$1,750,000	\$291,725
Electrical Contractors	238210	2	142	1.41%	\$162,000	\$2,284
Site Prep	238910	3	47	6.38%	\$513,000	\$32,729
Engineering	541330	10	200	5.00%	\$135,000	\$6,750
Geotechnical Testing	541380	1	7	14.29%	\$140,000	\$20,006
	Tota				\$2,700,000	\$353,494
	Weigh	ted Step 1	Goal =			13.09%

SOURCES:

- 1. 2022 County Business Patterns, U.S. Census Bureau.
- 2. Florida UCP DBE Directory, September 2024.

Table 3c: DBEs—Tallahassee International Airport by Relevant NAICS Codes—FY 2025 Airport Energy Efficiency Assessment

All port Energy Emolency Assessment									
Activity	NAICS CODES	DBE Firms	All Firms	% of DBE Firms Available	NAICS Dollars	DBE Dollars			
Planning	541611	6	221	2.71%	\$200,000	\$5,420			
-	Total				\$200,000	\$5,420			
				Weighted St	tep 1 Goal =	2.71%			

- 2022 County Business Patterns, U.S. Census Bureau.
- 2. Florida UCP DBE Directory, September 2024

Table 3d: DBEs—Tallahassee International Airport by Relevant NAICS Codes—FY 2025 **In-Line Baggage Screening System Modifications**

Activity	NAICS CODES	DBE Firms	All Firms	% of DBE Firms Available	NAICS Dollars	DBE Dollars	
Building Construction	236220	7	93	7.53%	\$66,667	\$5,020	
Electrical Contractors	238210	2	142	1.41%	\$66,667	\$940	
Drywall & Insulation Contractors	238310	2	56	3.57%	\$66,667	\$2,380	
Other Building Finish Contractors	238990	13	86	15.12%	\$133,333	\$20,160	
Conveyor & Conveying Equipment Manufacturing	333922	0	0	0.00%	\$266,666	\$0	
	Total				\$600,000	\$28,500	
Weighted Step 1 Goal =							

SOURCES:

- 2022 County Business Patterns, U.S. Census Bureau. Florida UCP DBE Directory, September 2024

Table 3e: DBEs—Tallahassee International Airport by Relevant NAICS Codes—FY 2025 Terminal Modernization - Restroom Renovations

Terrimal Modernization - Restroom Removations									
				% of					
				DBE					
	NAICS	DBE	All	Firms	NAICS	DBE			
Activity	CODES	Firms	Firms	Available	Dollars	Dollars			
Building Construction	236220	7	93	7.53%	\$750,000	\$56,475			
Plumbing, HVAC	238220	0	213	0.00%	\$120,000	\$0			
Finish Carpentry	238350	0	45	0.00%	\$120,000	\$0			
Contractors	230330	U	45	0.0076	\$120,000	φυ			
Other Building Finish	238990	13	86	15.12%	\$120,000	\$18,144			
Contractors	230990	13	80	13.1270	φ120,000	φ10,144			
Electrical Contractors	238210	2	142	1.41%	\$120,000	\$1,692			
Drywall	238310	2	56	3.57%	\$120,000	\$4,284			
Architectural Services	541310	1	46	2.17%	\$75,000	\$1,628			
Engineering Services	541330	10	200	5.00%	\$75,000	\$3,750			
	Total				\$1,500,000	\$85,973			
Weighted Step 1 Goal = 5.73									

- 2022 County Business Patterns, U.S. Census Bureau. Florida UCP DBE Directory, September 2024

Table 3f: DBEs—Tallahassee International Airport by Relevant NAICS Codes—FY 2025

Terminal Modernization – Elevator & Air Handler Improvements

	NAICS	DBE	All	% of DBE Firms	NAICS	DBE
Activity	CODES	Firms	Firms	Available	Dollars	Dollars
Building Construction	236220	7	93	7.53%	\$166,722	\$12,554
Electrical Contractors	238210	2	142	1.41%	\$166,722	\$2,351
Plumbing, HVAC	238220	0	213	0.00%	\$83,305	\$0
Other Building Equipment Contractors	238290	2	56	3.57%	\$83,307	\$2,974
Drywall & Insulation Contractors	238310	13	86	15.12%	\$444,445	\$67,200
Elevator & Moving Stairway Manufacturing	333921	0	0	0.00%	\$888,889	\$0
Architectural Services	541310	1	46	2.17%	\$83,305	\$1,808
Engineering	541330	10	200	5.00%	\$83,305	\$4,165
	Total				\$2,000,000	\$91,052
		<u></u>		Weighted S	tep 1 Goal =	4.55%

SOURCES:

Table 3g: DBEs—Tallahassee International Airport by Relevant NAICS Codes—FY 2025

North Apron Improvements & State Hangar Development

Activity	NAICS CODES	DBE Firms	All Firms	% of DBE Firms Available	NAICS Dollars	DBE Dollars		
Highway & Street	237310	3	18	16.67%	\$1,921,330	\$320,286		
Electrical Contractors	238210	2	142	1.41%	\$177,198	\$2,498		
Site Prep	238910	3	47	6.38%	\$240,482	\$\$15,343		
Engineering Services	541330	10	200	5.00%	\$126,570	\$6,329		
Geotechnical Testing	541380	1	7	14.29%	\$65,816	\$9,405		
	Total				\$2,531,396	\$353,861		
Weighted Step 1 Goal =								

 ²⁰²² County Business Patterns, U.S. Census Bureau.
 Florida UCP DBE Directory, September 2024

²⁰²² County Business Patterns, U.S. Census Bureau.

Florida UCP DBE Directory, September 2024

Table 3h: DBEs—Tallahassee International Airport by Relevant NAICS Codes—FY 2025 **Terminal Front Entrance Pedestrian & Traffic Safety Improvements**

% of **DBE NAICS DBE** All **Firms NAICS DBE Activity CODES Firms Dollars Dollars Firms Available Building Construction** 236220 7 93 7.53% \$818,467 \$61,631 3 Highway & Street 237310 18 16.67% \$409,233 \$68,219 **Electrical Contractors** 238210 2 142 1.41% \$136,231 \$1,921 3 238910 47 6.38% \$136,231 \$8.692 Site Prep **Engineering Services** 541330 10 200 5.00% \$68,116 \$3,406 561730 7 266 2.63% \$68,116 \$1,791 Landscaping

SOURCES:

- 2022 County Business Patterns, U.S. Census Bureau.
 Florida UCP DBE Directory, September 2024

Total

Table 3i: DBEs—Tallahassee International Airport by Relevant NAICS Codes—FY 2026 Taxiway Bravo Rehabilitation Phase 2 Construction (B6-B1)

\$1,636,394

Weighted Step 1 Goal =

\$145,660

8.90%

Activity	NAICS CODES	DBE Firms	All Firms	% of DBE Firms Available	NAICS Dollars	DBE Dollars
Water & Sewer Line	237110	1	18	5.56%	\$4,007,545	\$222,820
Highway & Street	237310	3	18	16.67%	\$9,695,740	\$1,616,280
Electrical Contractors	238210	2	142	1.41%	\$704,870	\$9,939
Site Prep	238910	3	47	6.38%	\$2,819,480	\$179,883
Engineering	541330	10	200	5.00%	\$1,854,921	\$92,746
Geotechnical Testing	541380	1	7	14.29%	\$961,811	\$137,443
Landscaping	561730	7	266	2.63%	\$185,492	\$4,878
	Total				\$20,229,859	\$2,263,989
00110		ed Step 1	Goal =			11.19%

- 2022 County Business Patterns, U.S. Census Bureau.
 Florida UCP DBE Directory, September 2024.

Table 3j: DBEs—Tallahassee International Airport by Relevant NAICS Codes—FY 2027 Airport Security Improvements (Technology)

Activity	NAICS CODES	DBE Firms	All Firms	% of DBE Firms Available	NAICS Dollars	DBE Dollars			
Electrical Contractors	238210	2	142	1.41%	\$1,440,000	\$20,304			
Engineering Services	541330	10	200	5.00%	\$230,000	\$11,500			
Computer Systems Design Services	541512	2	127	1.57%	\$230,000	\$3,611			
Total \$1,800,000									
			,	Weighted S	tep 1 Goal =	1.67%			

SOURCES:

- 1. 2022 County Business Patterns, U.S. Census Bureau.
- Florida UCP DBE Directory, September 2024

Table 3k: DBEs—Tallahassee International Airport by Relevant NAICS Codes—FY 2027 Terminal Passenger Loading Bridge Replacement (A5/A6)

	J			% of DBE	, ,	
Activity	NAICS CODES	DBE Firms	All Firms	Firms Available	NAICS Dollars	DBE Dollars
Building Construction	236220	7	93	7.53%	\$350,000	\$26,355
Electrical Contractors	238210	2	142	1.41%	\$350,000	\$4,935
Other Building Equipment Contractors	238290	2	56	0.00%	\$350,000	\$0
Drywall & Insulation Contractors	238310	13	86	3.57%	\$700,000	\$24,990
Elevator & Moving Stairway Manufacturing	0.00%	\$1,400,000	\$0			
	Total				\$3,150,000	\$56,280
2017072			,	Weighted S	tep 1 Goal =	1.79%

SOURCES:

- 1. 2022 County Business Patterns, U.S. Census Bureau.
- 2. Florida UCP DBE Directory, September 2024

NOTE: The County Business Patterns data were used as the source to determine the denominator, or the number of all firms in the market area. The DBE directories listed above were used to determine the numerator, or the number of DBE firms in the market area.

B. Determination of the "Weighted" DBE Base Figure

The Step 1 DBE base figure for each project/ fiscal year was derived by multiplying the dollars for each activity by the percentage of relevant DBE firms to all relevant firms. The total DBE goal in dollars was divided by the total project costs to derive the Step 1 goals. A listing of the calculated base figures for each of the 11 proposed projects is shown in Table 3-L, below:

Table 3L Summary of the Base Figure-Step 1 Goals for all Proposed Projects: FY 2025-2027—Tallahassee International Airport

PROJECT and Year	Base 1: Relative Availability Goal
FY 2025 – Advanced Air Mobility Planning Study	2.71%
FY 2025 – Air Carrier Apron Improvements	13.09%
FY 2025 – Airport Energy Efficiency Assessment	2.71%
FY 2025 – In-Line Baggage Screening System Modifications	4.75%
FY 2025 – Terminal Modernization – Restroom Renovations	5.73%
 FY 2025 – Terminal Modernization – Elevator & Air Handler Improvements 	4.55%
FY 2025 – North Apron Improvements & State Aviation Hangar Development	13.98%
FY 2025 – Terminal Front Entrance Pedestrian & Traffic Safety Improvements	8.90%
FY 2026 – Taxiway Bravo Rehabilitation Phase 2 Construction (B6-B1)	11.19%
FY 2027 – Airport Security Improvements (Technology)	1.67%
FY 2027 – Terminal Passenger Loading Bridge Replacement (A5/A6)	1.79%

II. Adjustments to the DBE Base Figure

After the DBE Base Figure(s) have been developed, the regulations (49 CFR Part 26) require that:

"...additional evidence in the sponsor's jurisdiction be considered to determine what adjustment, if any, is needed to the base figure in order to arrive at your overall goal" (26:45(d)).

A. Adjustment Factors to Consider

1. Historic DBE Attainment

The regulations further state that there are several types of evidence that must be considered when adjusting the base figure. These include:

"(i) The current capacity of DBEs to perform work in your USDOT-assisted contracting program, as measured by the volume of work DBEs have performed in recent years.

The historical overall DBE goals accomplished at the Airport in recent years were examined relative to the above consideration, i.e., indication of "capacity". Notice the annual DBE percent accomplishment indicated in Table 4 below:

Table 4: Tallahassee International Airport
DBE Accomplishment

Report Period	Approved DBE Goal	Total DBE Percent Achieved	Achieved Over/Under
FY 2021	15.2%	0.0%	-15.2%
FY 2022	0.0%	12.6%	12.6%
FY 2023	12.8%	0.0%	-12.8%
Median	12.8%	0.0%	-12.8%

The **median DBE accomplishment** (historic indicator of capacity) for the periods as shown above for the Airport, is <u>0.0%</u>. There is nothing to by which to adjust the Step 1 goals, based on historic DBE attainment.

2. Consideration of Disparity Study

Another potential Step 1 or base figure adjustment, according to the DBE regulations, may come from a valid disparity study, if figures from the study were not used in Step 1 of that same goal process. In 2019 a disparity study was completed for the combined entities of the City of Tallahassee, Leon County, and Blueprint (the intergovernmental entity responsible for implementing projects funded through a special tax authority). The disparity study was prepared by MGT, a Tallahassee-based nationally recognized disparity study consulting firm. The study was initiated in 2017 and the analysis of the factors of disparity for each of the responsible entities (availability-utilization-anecdotal data) covered the period 2012-2016. The study was published in 2019 and contained findings of disparity sufficient to form the basis for establishing goals for Minority, Women, and Small Business Enterprises (MWSBEs) in the combined jurisdictions. Subsequently aspirational goals were established and stated in the disparity study, by specific categories of vendor/procurement opportunities. Notice the chart below, which shows those goals contained in the study:

Procurement Category	Aspirational MBE Goal	Aspirational WBE Goal	Total Goal
Construction Prime Contractors	5.00%	4.00%	9.0%
Construction Subcontractors	14.00%	9.00%	23.0%
Architecture & Engineering	8.00%	6.00%	14.0%
Professional Services	5.00%	6.00%	11.0%
Other Services	6.00%	8.00%	14.0%
Materials and Supplies	1.00%	6.00%	7.0%

Source: Disparity Study, 2019, and 2022 Update. Same goals were also retained in the 2023 updated MWSBE policy statement for OEV. (Note-Data base is from 2012-2016)

In consideration of those established goals, the consultant for this current DBE goal methodology reviewed them and assigned each of the <u>11</u> Step 1 base figure goals in Table 3-L to one of the Procurement Categories and the associated total goal. Then the calculated goals were averaged with each of the "total goals" listed above. In the end, the

overall result yielded an overall adjusted goal of <u>8.96%</u>. This approach yielded an overall DBE goal that is smaller than the initially adjusted overall goal of <u>9.34%</u>. The recommended methodology and final goal is 9.34%, which is the overall Step 1 goal, unadjusted.

B. Consultations

The Airport held a public meeting on Wednesday, April 2, 2025. The purpose of the meeting was to solicit information from interested stakeholders about the draft goal, as well as the availability of potential DBEs, the effects of discrimination on opportunities for DBEs, and the Airport's effort to increase DBE participation. (Please see Appendix A-1 and A-2 for a summary of the meeting, the attendee list, copies of notices and notifications, and any consultation comments.)

C. Adjustment to Step 1 DBE Base Figures: Tallahassee International Airport, FY 2025 - FY 2027

With the adjustment factors considered to this point, again, the Airport will not adjust the Step 1 base figures. The overall DBE goal is shown below in Table 5.

Table 5: Tallahassee International Airport

FY 2025 - FY 2027 Overall Goal

	1 1 2025	aı				
Fiscal Year	Project	Step 1	Step 2 Adjustment	Overall Goal	Total Project Costs	DBE Goal (dollars)
	Advanced Air Mobility Planning Study	2.71%	NA	2.71%	\$200,000	\$5,420
	Air Carrier Apron Improvements	13.09%	NA	13.09%	\$2,700,000	\$233,550
	Airport Energy Efficiency Assessment	2.71%	NA	2.71%	\$200,000	\$5,420
	In-Line Baggage Screening System Modifications	4.75%	NA	4.75%	\$600,000	\$28,500
FY 2025	Terminal Modernization - Restroom Renovations	5.73%	NA	5.73%	\$1,500,000	\$85,800
2020	Terminal Modernization Elevator & Air Handler Improvements	4.55%	NA	4.55%	\$2,000,000	\$90,000
	North Apron Improvements and State Aviation Hangar Development	13.98%	NA	13.98%	\$2,531,396	\$226,054
	Terminal Front Entrance Pedestrian & Traffic Safety Improvements	8.90%	NA	8.90%	\$1,636,394	\$144,330
	FY 2025 Total			9.41%	\$11,367,790	\$1,069,248
FY 2026	Taxiway Bravo Rehabilitation Phase 2 Construction	NA	11.19%	\$20,229,859	\$2,263,721	
	FY 2026 Total	11.19%	\$20,229,859	\$2,263,721		
FY	Airport Security Improvements (Technology)	1.67%	NA	1.67%	\$1,900,000	\$31,730
2027	Terminal Passenger Loading Bridge Replacement	1.79%	NA	1.79%	\$3,150,000	\$56,385
	FY 2027 Total			1.74%	\$5,050,000	\$88,115
	FY 2025 - FY 2027 Overall 0	Soal		9.34%	\$36,647,649	\$3,421,084

The total DBE goal, in dollars, was divided by the total project costs to derive the final overall proposed DBE goal of **9.34%** for FY 2025-FY 2027.

III. Process

The Airport will normally submit its overall goal to the Federal Aviation Administration (FAA) on August 1st of each year that a DBE goal is due.

Before establishing the overall goal this year, the Airport consulted with minority, women's and general contractor groups, community organizations, and other officials or organizations to obtain information concerning the availability of disadvantaged and non-disadvantaged businesses, the effects of discrimination on opportunities for DBEs, and the Airport's efforts to establish a level playing field for the participation of DBEs.

Following this consultation, the Airport published a notice on its website of the proposed overall goal informing the public that the proposed goal and its rationale were available for review and comment during normal business hours for 30 days following the date of the notice. The notice included the location to which comments could be sent and where the proposal could be reviewed. The notice was posted at https://www.talgov.com/airport/tlhdbe. This process was used to establish the goals for FFY 2025-2027.

The Airport's overall goal submission to the FAA will include a summary of information and comments received during this public participation process and our responses.

The Airport will begin using the overall goal on October 1 of each year, unless the Airport has received other instructions from DOT/FAA (or, if the goal is established on a project basis) by the time of the first solicitation for a DOT/FAA-assisted contract for the projects.

IV. Breakout of Estimated Race-Conscious/Race-Neutral Participation

The Airport will meet the maximum feasible portion of its overall goal by using race-neutral means of facilitating DBE participation. The Airport will use a combination of the following race-neutral means to increase DBE participation:

- 1. Arranging solicitations, times for the presentation of bids, quantities, specifications, and delivery schedules in ways that facilitate DBE, and other small businesses participation (e.g., unbundling large contracts to make them more accessible to small businesses, encouraging prime contractors to subcontract portions of work that they might otherwise perform with their own forces);
- 2. Disseminating information on contracting procedures and specific contract opportunities (e.g., ensuring the inclusion of DBEs, and other small businesses, on recipient mailing lists for bidders, ensuring the dissemination to bidders on prime contracts of lists of potential subcontractors).

The Airport proposes to meet its goal of <u>9.34%</u> using race-conscious means. The reason for this breakout is that the projects from the previous year(s) show that the median amount by which the past DBE goal(s) were <u>under-achieved</u> is **12.8%** (see **Table 4**).

The Airport will adjust the estimated breakout of race-neutral and race-conscious participation as needed to reflect actual DBE participation (26.51(f)) and it will track and report race-neutral and race-conscious participation separately. For reporting purposes, race-neutral DBE participation includes, but is not necessarily limited to the following: DBE participation through a prime contract a DBE obtains through customary competitive procurement procedures; DBE participation through a subcontract on a prime contract that does not carry a DBE goal; DBE

participation on a prime contract exceeding a contract goal; and DBE participation through a subcontract from a prime contractor that did not consider a firm's DBE status in making the award.

V. Contract Goals

The Airport will use contract goals to meet any portion of the overall goal that the Airport does not project being able to meet using race-neutral means. Contract goals are established so that, over the period to which the overall goal applies, they will cumulatively result in meeting any portion of our overall goal that is not projected to be met through the use of race-neutral means.

The Airport will establish contract goals only on those DOT/FAA-assisted contracts that have subcontracting possibilities. The Airport need not establish a contract goal on every such contract, and the size of contract goals will be adapted to the circumstances of each such contract (e.g., type and location of work, availability of DBEs to perform the particular type of work).

The Airport will express its contract goals as a percentage of the federal share of a DOT/FAA-assisted contract.

Resources:

- 1. <u>2022 County Business Patterns</u>, U.S. Census Bureau.
- 2. City of Tallahassee, Leon County, and Blueprint. 2019 Disparity Study *Final* Report: June 20, 2019
- 3. Florida UCP DBE Directory, October 2024.
- 4. MINORITY, WOMEN, AND SMALL BUSINESS ENTERPRISE POLICY, Revised 12-13-23, for Leon County Government- City of Tallahassee, Office of Economic Vitality
- 5. Uniform Report of DBE Awards or Commitments and Payment

APPENDIX A-1: Meeting Summary and Attendee List

NOTICE TO THE PUBLIC

FY 2025-2027 DISADVANTAGED BUSINESS ENTERPRISE (DBE) GOAL March 21, 2025

The City of Tallahassee and Tallahassee International Airport:

The City of Tallahassee and Tallahassee International Airport hereby publish a proposed overall goal for its Federal Aviation Administration (FAA) Disadvantaged Business Enterprise (DBE) Program, for the Airport. The proposed overall goal for FAA-AIP and federally funded projects in FY 2025 through FY 2027 is **9.34%**.

The methodology document used in developing this goal is available for inspection during normal business hours, until **April 19, 2025**, at the following web location:

Talgov.com/airport/TLHdbe

The city and the Airport will receive and consider public comments on the proposed goal until **April 19, 2025**. Comments should be emailed to, Victoria.Maleszewski@talgov.com. All comments must be received by 4:30 p.m. on April 19, 2025. Comments may also be mailed to the following address: Victoria Maleszewski, Manager, Properties and Development, 3300 Gapital Cir SW, Tallahassee, FL 32310.

All Bookman

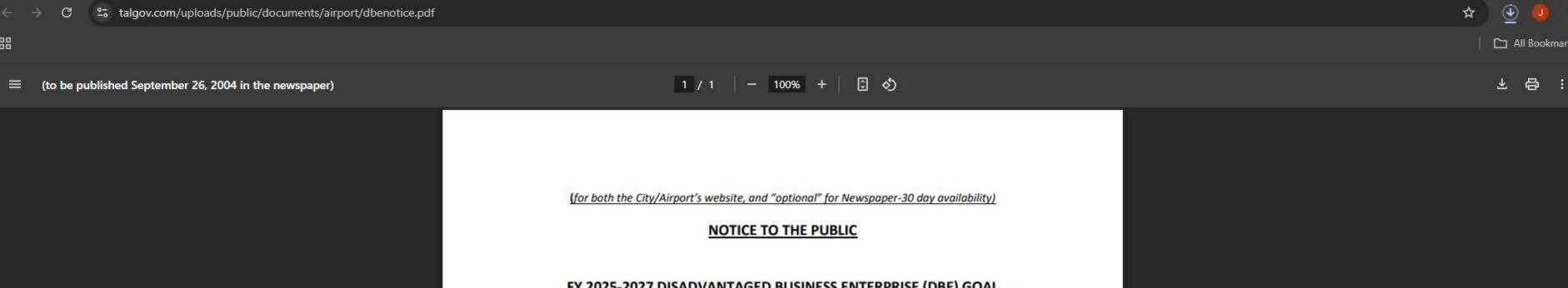
HOME FLIGHTS * AIRPORT * PASSENGERS * DEVELOPMENT ▼ VISIT *





DOCUMENTS

Goal Methodology Document of Notice



FY 2025-2027 DISADVANTAGED BUSINESS ENTERPRISE (DBE) GOAL March 21, 2025

The City of Tallahassee and Tallahassee International Airport:

The City of Tallahassee and Tallahassee International Airport hereby publish a proposed overall goal for its Federal Aviation Administration (FAA) Disadvantaged Business Enterprise (DBE) Program, for the Airport. The proposed overall goal for FAA-AIP and federally funded projects in FY 2025 through FY 2027 is 9.34%.

The methodology document used in developing this goal is available for inspection during normal business hours, until **April 19, 2025**, at the following web location:

Talgov.com/airport/TLHdbe

The city and the Airport will receive and consider public comments on the proposed goal until April 19, 2025. Comments should be emailed to, Victoria.Maleszewski@talgov.com. All comments must be received by 4:30 p.m. on April 19, 2025. Comments may also be mailed to the following address: Victoria Maleszewski, Manager, Properties and Development, 3300 Capital Cir SW, Tallahassee, FL 32310.

APPENDIX A-2: Notice to the Public



DBE/ACDBE Stakeholder Engagement Seminar

Airport Observation Room - 2nd Floor 2:00 p.m. Wednesday, April 2, 2025

AGENDA

- 1. Welcome and TLH Update
 - Ben Pingree, Deputy Director of Aviation (TLH)
- 2. DBE/ACDBE Certification and Training Opportunities
 - Darryl Jones, Deputy Director, OEV
- 3. DBE Overview and Report Update
 - Kenneth Weeden, Consultant
- 4. ACDBE Overview and Report Update
 - Kevin Weeden, Consultant
- ACDBE Achievements and Future Opportunities at TLH
 - Victoria Ray, Manager, Airport Properties and Business Development (TLH)
- 6. DBE Achievements and Future Opportunities at TLH
 - Eric Houge, Airport Engineer (TLH)
- 7. Active Participation
- Ben Pingree will provide brief closing remarks and invite Seminar participants to engage directly with industry experts and program representatives at a series of tabletops provided in-room
- 8. End of Seminar

REESE GOAD

Mayor Pro Tem

DIANNE WILLIAMS-COX



Airport Concessions Disadvantaged Business Enterprise (ACDBE) and Disadvantaged Business Enterprise (DBE) Stakeholder Engagement Seminar Wednesday, April 2, 2025 | Airport Observation Room, 2nd Floor

PLEASE SIGN IN

Check all that apply.	t apply.		<u>PL</u>	PLEASE SIGN IN
PRIME SUB	ACDBE/MWBE	E DBE	E REPRESENTATIVE NAME	COMPANY TELEPHONE E-MAIL ADDRESS
			avho Johnson	Curey Grown 772-206-396 Curhs Othe cureygram
			New Weeven	lan Jedan & Bost. 910.547.8047 Kenn & 1/2- weeden & Kurpheming an
	>	>	FREDERICKA HAMILTON TONZ	TONZ S50-933-5844 Pegthami Iton@gmail.
	>		Daryl Parks	6400 Nuga 11
> >	>	>	1 Adrive Wright C	abelitalle 202-431-1187 admission for
` `			Connor Chamblis	Kinky-Horn 830-553-3523 connol.chambhsi@kimly-hon.com
		1	KEVIN WEEDEN	Ken WEEREN + ASSXIAT 670-540-8644 Jevin-weeden@Kuaplanning Con.
			Shala Love	Cot Boy 3693 Shula, bour etalson an
			Relita E. Bowman	We Main It (80) We Maid It Tallandsone Tallahassee, hc 329-0716 @ gmail. Oom
			LaTanya Ratfington	1
			JAY Morrell	Signo (y 58 x) for 2 597-2495 Parleyskitchen & gumil.
			Mahma Glasco	Kalnys (anitwiz) 80-310-3995 MR (atmes janitavie)
				GEV (CEV ESO-294-8503 KDOWNES & SONTEL DUSINESS. C.)
			Local	



Tallahassee International Airport Stakeholder Engagement Meeting – April 2, 2025 Sign-In Sheet

ming Sauge 5990 5 mithill & Long 8503224508 3 2551 Venner gins TructusSeeff 62 320-0232 6 2551 Venner gins TructusSeeff 62-320-0232 6 2550 Weared of Fox 210-150 850-891-7895 20 TH 850-891-7895 20 TH 850-891-7895 20 NH 7 H 850-891-7895 20 NH 7 H 850-891-7895 20 NH 7 H 850-891-7895	Name/Business	Address	Phone Number	Email Address
2551 Venvere give Tarenisseefte 2551 Welliume Blyd 2020 Wensecolo St. Box 210-150 2020 Wensecolo St. Box 210-150 2020 Wensecolo St. Box 210-150 Milding THP 2 TH 2 TH 2 TH 2 TH 2 TH 2 TH COEV OFV	Scien Dismite (1eming) Ser	14 5990 Smithville Long	8034225058	Smith service Cleany
2551 Well WIR Blyd 3020 W Resserce St. 30x 210-150 3020 W Resserce St. 30x 210-150 30x Capital City Character TH E TH OWN TH OFV	Cloud Navigater	3551 Vernone 3113 Taretusseg 12	Bs-320-0732	Gaber Bord Closed new. (exp
Jehow Capitul City Chamber e TH L TH TH own OEV	Cloud Navigator	2551 Welliume Blyd	2510-545-0125	Slott. Flyng Och driew Com
whom Capital City Mander wilding Tity Tity NICH ONN TCH OEV	Mary Rows	2020 W Pensacolo St. Box 210-150	E815-6PT -6783	wood and and some some
ulding TLH e TLH e TLH own oev oev	Sopring Tuggebow	Carital City Chayster		
e TLH e TLH own TLH oev	Vanessa Spouldin	TCH)	1681-168-058	- Vangssa, Spauldinge
e TLH DWN TLH NES OEV	EnzHouge	O TCH	184-168-058	3 Enc. Houge other con
ucs OEV	Den Angwe		t8L-168-058	2 Ben. Purises of taken
1 Jours OEV	Lawa Frown		081-188-058	1 Laure Brown our
	1			tar 18av.
	0			



Disadvantaged Business Enterprise (DBE) Stakeholder Engagement Seminar Wednesday, April 2, 2025 | Airport Observation Room, 2nd Floor PLEASE SIGN IN Airport Concessions Disadvantaged Business Enterprise (ACDBE) and

Check a	-		COMPANY	1010000	
NI VIII		Wilmir & Sount Charles	07U	850.264.4668	850.264.4868 wsam they es & business. on
		Aulia L. GriFFi	TIY	950-375.050	950-275-0504 ANTONO 6-14-6-224
		0			Solution, com
1	\	1	1		1
		ENEW T. TAIRE	DEE SECULLARY	850 528 2476	DEE STECHLIZED 850 528 2676 Kennethoefdot dheservices
		THE GERSON	EAST WATHWAY	850 Hy-7/10	iki-Szwzo,choc
		Andique Rinhers	Verdo lates	850212219	Verdo Later &SUZZZICE Verdebte Stillegman
		Janelle Bawn	Citylife Engineered LC	954.295.627	Engineered LC 954.295.6275 OHYlifeengeered agmail.com
		Er. c Founter	Floride Developers (853) 354-3613	(853) 354.3113	er -c Fountering ficter words -c =
		Loed Muses	UB DC	8505706934	8505706734 Roed, munson @ Form u. edul
		Jailles Green	PAMC Inforston	856 518850	AMC Infrastr 856 518850 I ames Bam - Frastic
		V-0	Ctab		c ture com



Disadvantaged Business Enterprise (DBE) Stakeholder Engagement Seminar Wednesday, April 2, 2025 | Airport Observation Room, 2nd Floor PLEASE SIGN IN Airport Concessions Disadvantaged Business Enterprise (ACDBE) and

Check all that apply.

PRIME SUB	PRIME SUB ACDBE/MWBE	DBE REPRESENTATIVE NAME	COMPANY	TELEPHONE	E-MAIL ADDRESS
		\mathcal{B}_{i}	COT	2828-11-8	891-8282 Jutina, Wikmetalgon.
7	>	V DAVICE DELANCY	y ONE DAY GAIN	754-234 261	012) By Cam 754-234 Tell clote (Bucy @ oreder Court.)
1	\	Trana Dudles	ESPMedia	850-222-038	850-222-0361 dange espradia, net
		Caroline Smith	Apriladia RPC	850-312335	Appladae RPC 850-312338 CSWHONDC.Org
		Trabelly Marmidis	- /	850-312 20	850-312 = imarmanicus Carps on
7	7	V David MSM		850-751-08	850-251-095 davidodaconsultishe
	7	Artes- Anderson	More Than Andding	\$50-510 3016	850-510 3016 Ammilion
	7	Could Colson	Cailel Xzavier J	6614-1887-054	450-284-41999 caildcolson@oxtlook.con
	7	Steven Levis Tiaken's	1	850-280-350	850-780-350) in least services Dam. Licen
					P



Tallahassee International Airport Stakeholder Engagement Meeting – April 2, 2025 Sign-In Sheet

Email Address	Damela, Johnson Erferna, Edus						
Phone Number	वैद्यान्त्राच भरपा						
Address	WOS ETENNESSEST SE DUD						
Name/Business	PAM JOHNBOOK SBIX EFAMUL						



DBE/ACDBE Stakeholder Engagement Seminar

April 2, 2025 - 2:00 p.m.

Hosted By: Benjamin H. Pingree, MPA, CEcD Deputy Director of Aviation



1



Seminar Agenda Overview

- Welcome, TLH Update Ben Pingree
- DBE/ACDBE Training & Certification Darryl Jones
- DBE Overview and Report Kenneth Weeden
- ACDBE Overview and Report Kevin Weeden
- ACDBE Achievements & Future Opportunities Victoria Ray
- DBE Achievements & Future Opportunities Eric Houge
- Active Participation



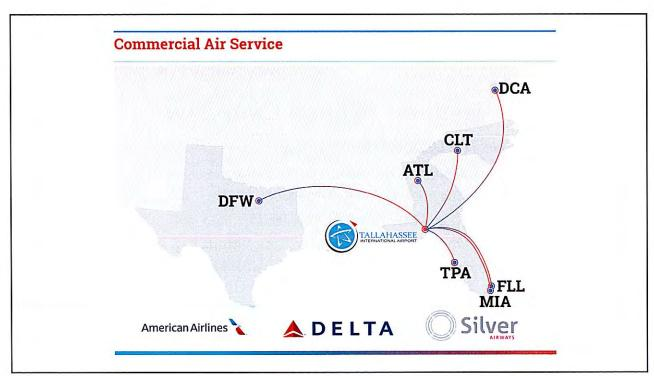


Goals for This Seminar

- Explain "What are DBE and ACDBE Programs?" & "Why they matter!"
- Review Update to TLH's DBE & ACDBE Plans and Goals
- Highlight Past Successes
- Reveal Future Work Opportunities
- · How to get ACDBE & DBE trained, certified, and engaged
- Tips for Your Success
- Active Participation



3






2025-2029 Airport Strategic Priorities

- \$1.25 Billion Annual Economic Impact
- 1.25 Million Annual Total Passengers
- 23 Million Pounds Annual Total Cargo
- 100 Acres of Additional Land Leased
- \$50 Million Invested in Infrastructure Improvements
- Secure One Additional Cargo Carrier
- Establish a Fully Operational Foreign Trade Zone



5





Completed Projects




7















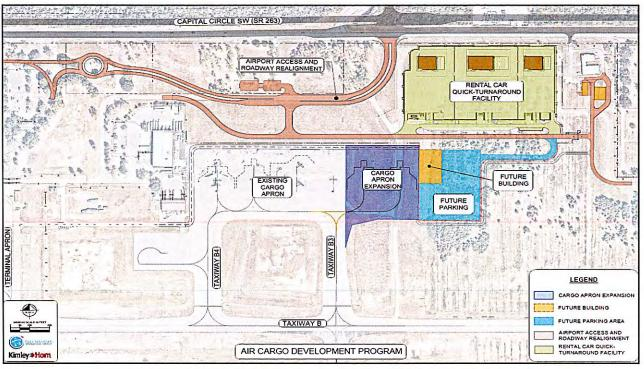














Other Upcoming Projects

- Main Terminal Chiller Plant Replacement
- Passenger Loading Bridge Replacement (B5/B6)
- Baggage Handling System Improvements
- Terminal Pedestrian Safety Improvements
- FAA Tech Ops Support Building
- Cargo Apron Expansion
- Florida State Guard Hangar Construction
- Parking Lot Elevator Replacement



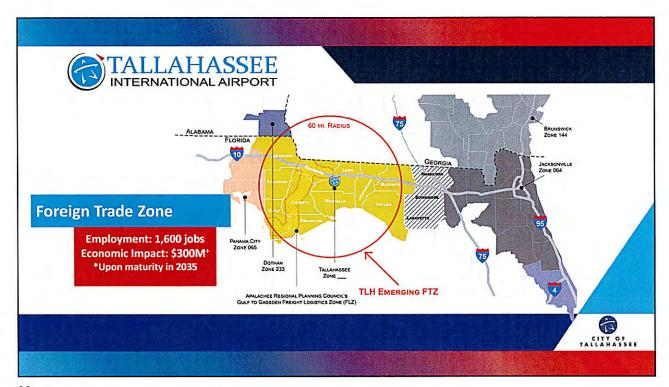
21

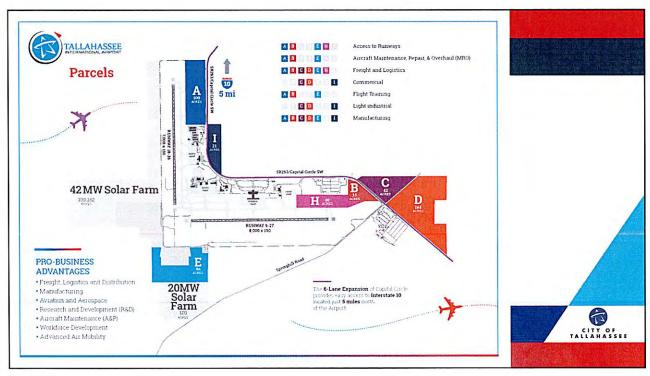


Foreign Trade Zone Progress:

- Change the Airport name from "Tallahassee Regional Airport" to "Tallahassee International Airport" ✓ COMPLETE
- Develop new branding and marketing materials/signage ✓ COMPLETE
- Enter into the required agreement with Customs and Border Protection (CBP) to become a "User Fee" Airport ✓ IN PROGRESS
- Design and Develop an International Arrivals Facility (IAF) ✓ IN PROGRESS.
- Pursue and develop a future Foreign Trade Zone (FTZ) ✓ IN PROGRESS









TLH is Taking Off...Stay Connected!

Benjamin H. Pingree, MPA, CEcD

Deputy Director of Aviation

E-Mail:

Ben.Pingree@talgov.com

Office:

(850) 891-7843



25



Seminar Agenda Overview

- Welcome, TLH Update Ben Pingree
- DBE/ACDBE Training & Certification Darryl Jones
- DBE Overview and Report Kenneth Weeden
- ACDBE Overview and Report Kevin Weeden
- ACDBE Achievements & Future Opportunities Victoria Ray
- DBE Achievements & Future Opportunities Eric Houge
- Active Participation



The Role of OEV and the DBE/ACDBE Program: • Certification • Compliance Monitoring • Tracking

DBE/ACDBE Certification

Certifying businesses in the community is an important step to equipping DBEs with the resources necessary to navigate and compete in today's marketplace. The online certification process includes:

- Creation of an online account through B2GNow, the contract compliance and monitoring tracking system utilized by OEV that tracks supplier diversity and MWSBE utilization.
- Completion of the online application for the certification type you are seeking (DBE/ACDBE).
- Providing the required supporting documentation for your application
- Responding to staff requests for additional information in a timely manner.

Certify your business at www.oevforbusiness.mwsbe.com.

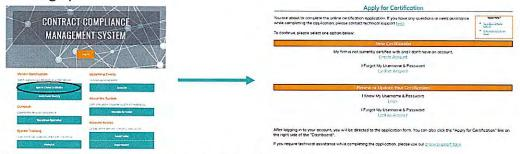
Engage. Educate. Equip. Empower.



28

Creation of an Online Account

- To start the online certification application process, visit www.oevforbusiness.mwsbe.com.
- Then, click Apply for/Renew Certification and select one of the following options.



 Once the new account is created, you will be automatically redirected to the start of the certification application.



29

Compliance Monitoring

The Office of Economic Vitality utilizes B2GNow, a contract compliance and monitoring tracking system. All awarded projects (awards and payments) at the prime and sub level are maintained and tracked within this system. It is the responsibility of OEV to monitor and ensure compliance through all phases of procurement and contracting.

Certify your business at www.oevforbusiness.mwsbe.com.

Engage. Educate. Equip. Empower.



Tracking

 Contractual payments are reported by Prime Contractors and confirmed by Subcontractors via the B2Gnow to ensure that bid responses and commitments are verified.

Certify your business at www.oevforbusiness.mwsbe.com.

Engage. Educate. Equip. Empower.



31

Unified Certification Program FDOT ALLAHASSEE JACKSONVILLE TRANSPORTATION AUTHORITY JACKSONVILLE TRANSPORTATION AUTHORITY AUTHORITY BROWARD FLORIDA ECONOMIC VITALITY @ A



Darryl Jones

Deputy Director, MWSBE Division djones@oevforbusiness.org 850-300-7567





33




LaTanya Raffington

Business Diversity Manager, MWSBE AC/DBE Liaison Officer lraffington@oevforbusiness.org 850-300-7566







Wilnick SaintCharles
Senior Coordinator, MWSBE

Division wsaintcharles@oevforbusiness.org 850-300-7562





35




Shanea Wilks

Certification Manager, MWSBE swilks@oevforbusiness.org 850-300-7563







37



Seminar Agenda Overview

- Welcome, TLH Update Ben Pingree
- DBE/ACDBE Training & Certification Darryl Jones
- DBE Overview and Report Kenneth Weeden
- ACDBE Overview and Report Kevin Weeden
- ACDBE Achievements & Future Opportunities Victoria Ray
- DBE Achievements & Future Opportunities Eric Houge
- Active Participation



Tallahassee International Airport

DBE Stakeholders Meeting
April 2, 2025



39

Introduction

Ken Weeden & Associates, Inc. – DBE program consultant

In operation for 36 years

Serve over 110 airports in mid-Atlantic, Midwest, and southeastern U.S.





Overview of the DBE Program

What is a DBE?

What is the DBE program?

Who is required to participate in the DBE program?

Counting DBE participation

Responsibilities of the grant recipient

Responsibilities of contractors

Overall DBE goal

TLH federally-funded projects Overview of DBE goal methodology Public participation Helpful Resources

41



DBE stands for Disadvantaged Business Enterprise Federal designation given to small businesses that are of least 61% owned and controlled by one or more persons presumed to be socially and/or explormically diseasemages.

https://www.fdot.gov/equalopportun ity/dbecertification.shtm



DBE stands for Disadvantaged Business Enterprise

Federal designation given to small businesses that are at least 51% owned and controlled by one or more persons presumed to be socially and/or economically disadvantaged

Must undergo certification process, solicit includes on site visit from certifying agency [https://www.fdot.gov/equalopportunity/dbecertification.shtm]

43



DBE stands for Disadvantaged Business Enterprise Federal designation given to small, businesses that are at least 51% owned and controlled by one or more persons presumed to be sporally arction aromanically mixedireceased.

Must undergo certification process, which includes on-site visit from certifying agency

(https://www.fdot.gov/equalopportun ity/dbecertification.shtm)



What is a DBE?

Certification as DBE allows participation to count towards goals for FAA-, FTA-, and FHWAfunded projects

Only the participation of <u>certified</u>
<u>DBEs</u> is allowed to count towards
meeting a grant recipient's goal

45

WHAT IS THE DBE PROGRAM?

USDOT program aimed toward increasing business participation in federally-funded transportation projects

49 CFR Part 26

(https://www.ecfr.gov/current/title-49/subtitle-A/part-26?toc=1) - details the federal regulations that govern the program



WHAT IS THE DBE PROGRAM?

DBE program is one of 39 grant assurances in the Airport Improvement Program (AIP)

FAA has authorized \$4 billion in grant funds annually to airports nationwide



DBE program applies to AIP, Airport Infrastructure Grant (AIG), Airport Terminal Program (ATP), and Federal Contract Tower (FCT) grant funds

47

WHAT IS THE DBE PROGRAM?

DBE program is a good faith efforts program

Bidder is required to **either** meet the DBE goal, **or** demonstrate good faith efforts to meet the DBE goal

Appendix A to 49 CFR Part 26 (https://www.ecfr.gov/current/title-49/subtitle-A/part-26#Appendix-A-to-Part-26) defines examples of good faith efforts



WHAT IS THE DBE PROGRAM?

DBE program is a **federal** program

- Quotas are prohibited
- Local geographic preferences are prohibited



49

COUNTING DBE PARTICIPATION



Count 100% participation by DBE firm performing work with its own forces

Count 100% of a DBE consultant's fees and commissions

Count 100% of expenditures with a DBE manufacturer

Count **60**% of expenditures with a DBE **supplier or dealer**

Count **40**% of expenditures with a DBE <u>distributor</u>

COUNTING DBE PARTICIPATION



In a joint venture, count a portion of the total dollar value equal to the <u>distinct</u>, <u>clearly</u> <u>defined</u> portion of the DBE's work, not the entire dollar amount of the joint venture

If the DBE subcontracts work, count only participation of <u>DBE</u> subcontractor (not non-DBE subcontractor)

51



WHO IS REQUIRED TO PARTICIPATE?

All highway, airport, and transit recipients who receive USDOT grants are required to participate

All airports who receive at least **\$250,000** in federal Airport Improvement Program (AIP) grants funds in a given fiscal year within a three-year period are required to have a DBE goal

Must name a DBE Liaison Officer (DBELO) and an Administrative Reconsideration Official (ARO)

Establish DBE goals

Maintain a bidders list

Review bids for good faith efforts

Monitor for contract compliance

Track payments to subcontractors

Report DBE accomplishments – https://faa.civilrightsconnect.com



53



RESPONSIBILITIES OF PRIME CONTRACTORS

Negotiate in good faith

Utilize certified DBE firms

Follow process for termination and replacement of DBE firm

Adhere to prompt payment and return of retainage requirements

54

Questions?



55

FFY 2025 Projects

Advanced Air Mobility Planning Study

Air Carrier Apron Improvements

Airport Energy Efficient Assessment

In-Line Baggage Screening System Modifications

Terminal Modernization – Restroom Renovations

Terminal Modernization – Elevator & Air Handler Improvements

North Apron Improvements & State Aviation Hangar Development

Terminal Front Entrance Pedestrian & Traffic Safety Improvements

TLH PROPOSED PROJECTS - FFY 2025-2027

FFY 2026 Projects

Taxiway Bravo Rehabilitation Phase 2 Construction (B6-B1)

FFY 2027 Projects

Airport Security Improvements (Technology)

Terminal Passenger Loading Bridge Replacement (A5/A6)

TLH PROPOSED PROJECTS – FFY 2025-2027

57

PROJECT	ACTIVITY	NAICS CODE
Advanced Air Mobility Planning Study	Planning	541611
Air Carrier Apron Improvements	Highway & Street	237310
	Electrical	238210
	Site Prep	238910
	Engineering	541330
	Geotechnical Testing	541380
Airport Energy Efficiency Assessmen	Planning	541611

FFY 2025 - PROJECT WORK ACTIVITIES

FFY 2025 Projects		
PROJECT	ACTIVITY	NAICS CODE
In-Line Baggage Screening System Modifications	Building construction	236220
	Electrical contracting	238210
	Drywall and insulation contracting	238310
	Other building equipment contracting	238390
	Conveyor and conveying equipment manufacturing	333922

FFY 2025 - PROJECT WORK ACTIVITIES

59

PROJECT	ACTIVITY	NAICS CODE
Terminal Modernization – Restroom Renovations	Building construction	236220
	Electrical contracting	238210
	Plumbing, HVAC	238220
	Drywall and insulation contracting	238310
	Finish carpentry contracting	238350
	Other building finish contracting	238990
	Architectural services	541310
	Engineering services	541330

PROJECT	ACTIVITY	NAICS CODE
Terminal Modernization – Elevator & Air Handler Improvements	Building construction	236220
	Electrical contracting	238210
	Plumbing, HVAC	238220
	Drywall and insulation contracting	238310
	Other building equipment contracting	238390
	Elevator and moving stairway manufacturing	333921
	Architectural services	541310
	Engineering services	541330

61

	FFY 2025 Projects	
PROJECT	ACTIVITY	NAICS CODE
North Apron Improvements & State Aviation Hangar Development	Highway & Street	237310
	Electrical Contractors	238210
	Site Prep	238910
	Engineering Services	541330
	Geotechnical Testing	541380

FFY 2025 - PROJECT WORK ACTIVITIES

FFY 2025 Projects		
PROJECT	ACTIVITY	NAICS CODE
Terminal Front Entrance Pedestrian & Traffic Safety Improvements	Building construction	236220
	Highway & Street	237310
	Electrical Contractors	238210
	Site Prep	238910
	Engineering Services	541330
	Landscaping	561730

FFY 2025 - PROJECT WORK ACTIVITIES

63

FFY 2026 Projects			
PROJECT	ACTIVITY	NAICS CODE	
Tayiway Brayo Pohahilitation Phase 2	Water and sewer line	237110	
	Highway & Street	237310	
	Electrical Contractors	238210	
	Site Prep	238910	
	Engineering Services	541330	
	Geotechnical Testing	541380	
	Landscaping	561730	

FFY 2025 - PROJECT WORK ACTIVITIES

ROJECT	ACTIVITY	NAICS CODE
Airport Security Improvements (Technology)	Electrical Contractors	238210
	Engineering	541330
	Computer systems design services	541512
Terminal Passenger Loading Bridge Replacement (A5/A6)	Building construction	236220
	Electrical Contractors	238210
	Drywall and insulation contracting	238310
	Other building equipment contracting	238290
	Elevator and moving stairway manufacturing	333921

65

FFY 2025-2027 DBE goal = **9.34%**

Escambia, Gadsden, Leon counties

Determined by area from where majority of bidders have come

Determined by area where majority of dollars are expended

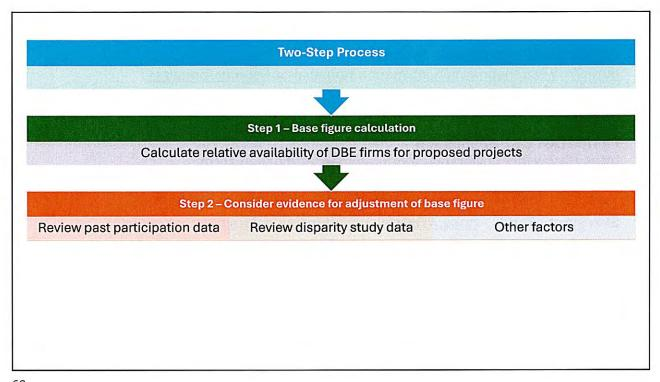
67

ALL FIRMS

County Business Patterns database - https://data.census.gov/

DBE FIRMS

Florida DOT UCP DBE directory – https://fdotxwp02.dot.state.fl.us/EqualOpportunityOfficeBusinessDirectory/



69

Required per 49 CFR Part 26.45(g)(1)

- > Notice to be posted on recipient website (or faa.dbesystem.com)
 - → https://www.talgov.com/airport/doingbusiness
- → Public consultation meeting
 - → In person, web conference, teleconference, etc.

USDOT Bonding Education Program -

https://www.transportation.gov/osdbu/financial-assistance/bonding-education/bonding-education-program

Florida DOT DBE Application -

https://www.fdot.gov/equalopportunity/dbecertification.shtm

SBA Surety Bonds - https://www.sba.gov/funding-programs/surety-bonds

71

Apalachee Regional Planning Council Revolving Loan Fund -

https://www.arpc.org/rlf

Florida Small Business Development Center at Florida A&M University (FAMU) – https://floridasbdc.org/find/famu/

FAMU Federal Credit Union SmartSteps Microlending Program – https://famufcu.com/pages/smartsteps.php

City of Tallahassee Procurement Services -

https://www.talgov.com/doingbusiness/vendor-opportunities

Barriers to participation in federally-funded projects?

The effects of discrimination on opportunities for DBE firms?

Ways to level the playing field to increase opportunities for all firms, including DBE firms?

73



Seminar Agenda Overview


- Welcome, TLH Update Ben Pingree
- DBE/ACDBE Training & Certification Darryl Jones
- DBE Overview and Report Kenneth Weeden
- ACDBE Overview and Report Kevin Weeden
- ACDBE Achievements & Future Opportunities Victoria Ray
- DBE Achievements & Future Opportunities Eric Houge
- Active Participation





Tallahassee International Airport

Airport Concessions Disadvantaged Business Enterprise (ACDBE) Stakeholders Meeting April 2025



75

WHAT IS AN ACDBE?

ACDBE – Airport Concessions Disadvantaged Business Enterprise

ACDBE firm must be <u>at least</u> **51%** owned <u>and</u> controlled by one or more presumed socially and/or economically disadvantaged individuals

Owner(s) must control the firm's management and daily operations

Must share in the risks and profits commensurate with their ownership interest



76

WHAT IS AN ACDBE?



Asian-Pacific Americans

Black Americans

Hispanic Americans

Native Americans/Alaska Natives

Subcontinent Asian Americans

Women

Any other group classified as disadvantaged by the SBA in the future

77

77

WHAT IS AN ACDBE?



Must meet personal net worth cap

ightarrow \$2.047 million as of May 9, 2024

Must meet business size standards

- → Average gross receipts over previous five fiscal years cannot exceed \$56.42 million
- → Different size standards for rental car companies, banks, new car dealers

78

All primary hub airports with commercial service

Goal required if average gross receipts exceed **\$200,000/year** over a three-year period



79

79



To create a **level playing field** on which ACDBEs can compete fairly for opportunities for concessions.

To ensure the ACDBE program is **narrowly tailored** in accordance with applicable law.

To ensure that only firms that fully meet eligibility standards are permitted to participate as ACDBEs.

To help **remove barriers** to the participation of ACDBEs in opportunities for concessions at airports.

80

Definition of a Concession

ACDBE certification

Goal setting

Good Faith Efforts

Monitoring and Enforcement

Counting ACDBE Participation



81

81



A **for-profit** business offering goods and services for sale to the traveling public at the airport or on airport property



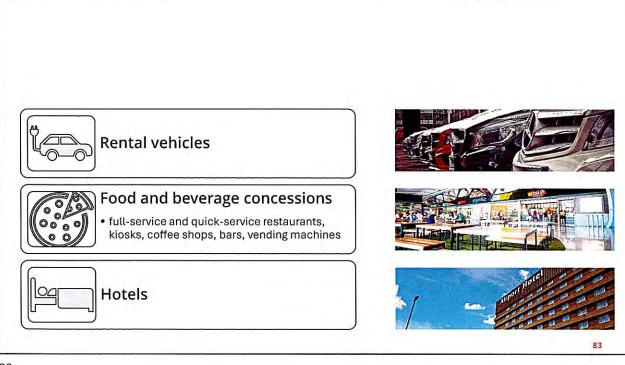
Includes management contracts and subcontracts, internet-based services, advertising businesses

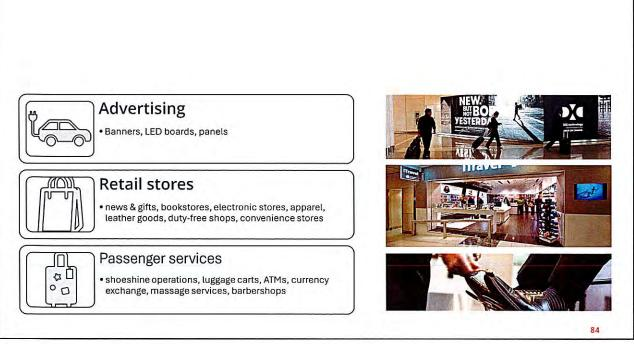


Concessions could be contracts, leases, subleases, permits



82





ACDBE CERTIFICATION

Must go through certification process

- Application
- · Personal net worth statement
- · Site visit

Certifying agencies in Florida

- Broward County Office of Economic and Small Business Development
- · City of Tallahassee
- Florida Department of Transportation (FDOT)
- Greater Orlando Aviation Authority Office of Small Business Development
- · Hillsborough County Aviation Authority
- · Jacksonville Transportation Authority
- Key West International & Florida Keys Marathon Airports
- · Lee County Port Authority
- Miami-Dade County Business Support Services
- Volusia Transit Authority



85

85

ACDBE GOAL-SETTING

ACDBE goal covers a three-year period

Goal setting is a **two-step** process

- Calculation of base figure
- Adjustment factor

Process more important than product

Separate goal for car rental concessions and noncar rental concessions



86

GOOD FAITH EFFORTS

Must either meet or exceed ACDBE goal, **or** demonstrate a good faith effort to meet goal

Solicit interest from ACDBEs with sufficient time for response

Select portions of work or designate services that would increase likelihood of ACDBE participation

Negotiate quotes in good faith

For concessionaires other than car rental agencies: Consider meeting ACDBE goal through direct ownership arrangements



87

87


MONITORING AND ENFORCEMENT

Airport must ensure that work **committed** to ACDBEs at award is **performed** by ACDBEs

Must track progress of ACDBE participation

Monthly or quarterly reports required from concessionaires

Airport must certify <u>in writing</u> that it monitored concession agreements



88

COUNTING ACDBE PARTICIPATION

100% of ACDBE's fees for managing a car rental concession


100% of ACDBE's work for repairing vehicles

Counting of participation for car rental agencies

100% of ACDBE's value for goods purchased

Count 100% of ACDBE's fees for services

Do not count payment for warranty work that is reimbursed by the manufacturer



89

89


COUNTING ACDBE PARTICIPATION

Total gross receipts earned under a concession agreement

Counting of participation for all other concessions

Total value of a management contract or subcontract

In joint venture, only count ACDBE partner's portion



90

COUNTING ACDBE PARTICIPATION


Purchase of services from ACDBEs

Counting of participation for all other concessions

Examples: accounting services, human resources consulting, insurance, janitorial services, legal services, marketing

Purchase of goods from ACDBEs

Examples: food and beverage items, janitorial supplies, kitchen supplies, office supplies, retail items, uniforms



91

91

QUESTIONS/COMMENTS



92

Overview of the ACDBE non-car rental goal methodology

93

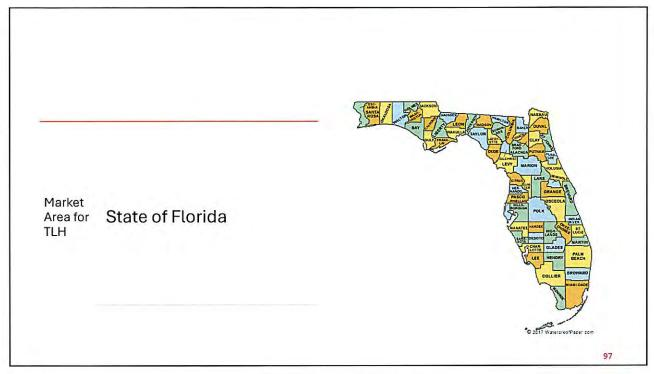
FFY 2025-2027 ACDBE Goal = 2.77%

How goal was calculated

- Determine what past gross receipts were
- Project future gross receipts
- Determine market area
- Determine relative availability of ACDBEs by services offered
- Consider evidence to determine whether or not to adjust base figure

	Fiscal Year	All Concessions (excluding car rentals)
Past gross	FY 2021	\$1,802,165
receipts	FY 2022	\$2,780,105
	FY 2023	\$3,178,235
	TOTAL	\$7,760,505

	FAA projects 3.0%* increase in enplanements per year over the next three years
Projected future	Airport projects 3.0% increase in non-car rental concessions revenue per year over the next three years
gross receipts	\$10,118,300 non-car rental concessions base



	ACTIVITY	NAICS CODE	ACDBE firms	All Firm
Relative availability	Gift, novelty, and souvenir stores	459420	1	337
	Banking services	522110	0	1349
	ATM services	522320	0	49
of ACDBEs in market area	Display advertising	541850	4	44
marketarea	Limited-service restaurants	722513	46	4118
	All other personal services	812990	1	442
		TOTAL =	52	6339
		STEP 1 ACDBE BAS	SE FIGURE =	0.82%

Past
participatio
n

Report Period	ACDBE Goal	ACDBE Achievement	Over/Under
FFY 2020	18.91%	8.73%	-10.18%
FFY 2021	18.91%	5.52%	-13.39%
FFY 2022	11.38%	2.68%	-8.70%
FFY 2023	11.38%	2.71%	-8.67%
	MEDIAN =	4.12%	-9.44%

Base figure + past participation / 2 = ACDBE goal

 $1.42\% + 4.12\% = 5.53\% \div 2 = 2.77\%$

FFY 2025-2027 ACDBE Goal = 2.77%

2.77% of non-car rental concessions revenue should be generated by ACDBEs

QUESTIONS AND COMMENTS



Projected growth rate?

Feedback on the market area?

Barriers to ACDBE participation?

Opportunities for ACDBE participation at TLH?

101

101

Overview of the ACDBE car rental goal methodology

FFY 2025-2027 ACDBE Goal = 1.54%

How goal was calculated

- - Examine previous purchases and set goal based on purchases
- - Determine market area
- - Determine relative availability of ACDBEs by services offered
- - Consider evidence to determine whether or not to adjust base figure

103

104

103

	Fiscal Year	Car Rental Concessions Purchases
Doot	FFY 2021	\$8,474,562
Past purchases	FFY 2022	\$10,767,907
	FFY 2023	\$27,641,983
	TOTAL	\$46,884,453

FAA projects 3.0%* increase in enplanements per year over the next three years

Projected future purchases

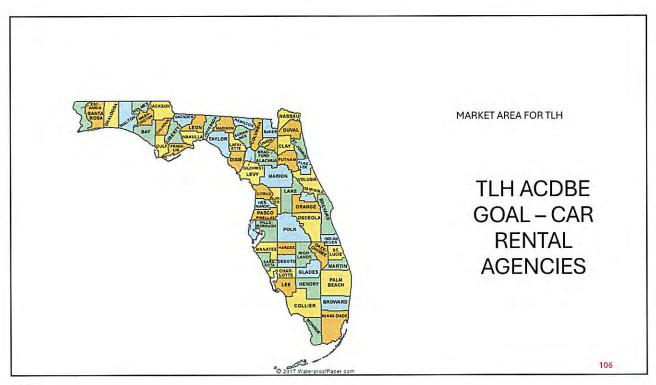
Airport projects 3.0% increase in car rental concessions purchases per year over the next three years

\$88,001,765 car rental concessions base

*https://www.faa.gov/data_research/aviation/taf

105

105



Goods/ServicesType		THE RESIDENCE IN	
	NAICS* Code	Potential ACDBE Firms	All Firms
Service Establishment Equipment and Supplies Merchant Wholesalers	423850	7	365
Stationery and Office Supplies Merchant Wholesalers	424120	4	196
Other Chemical and Allied Products Merchant Wholesalers	424690	2	577
Car Dealers	441110	0	1,281
Tire Dealers	441320	2	1,562
Automobile Carrier Trucking	484230	0	680
Insurance	524126	0	891
Janitorial	561720	55	6,549
Auto Repair	811111	1	5,092
Auto Body Repair	811121	6	2,042
Auto Oil Change	811191	1	541
Car Washes	811192	15	1,659
	TOTAL -	93	
	Wholesalers Stationery and Office Supplies Merchant Wholesalers Other Chemical and Allied Products Merchant Wholesalers Car Dealers Tire Dealers Automobile Carrier Trucking Insurance Janitorial Auto Repair Auto Body Repair Auto Oil Change	Wholesalers Stationery and Office Supplies Merchant Wholesalers Other Chemical and Allied Products Merchant Wholesalers Car Dealers Car Dealers 441110 Tire Dealers Automobile Carrier Trucking Insurance Janitorial Auto Repair Auto Body Repair Auto Oil Change 423850 424120 424690	Wholesalers 423850 7 Stationery and Office Supplies Merchant Wholesalers 424120 4 Other Chemical and Allied Products Merchant Wholesalers 424690 2 Car Dealers 441110 0 Tire Dealers 441320 2 Automobile Carrier Trucking 484230 0 Insurance 524126 0 Janitorial 561720 55 Auto Repair 811111 1 Auto Body Repair 811121 6 Auto Oil Change 811191 1

	Report Period A	ACDBE Goal	ACDBE Achievement	Over/Under
	FFY 2020	1.10%	3.37%	2.27%
	FFY 2021	1.10%	1.93%	0.83%
Past participation	FFY 2022	2.35%	3.44%	1.09%
	FFY 2023	2.35%	1.79%	-0.56%

Base figure + past participation / 2 = ACDBE goal

 $0.43\% + 2.65\% = 3.08\% \div 2 = 1.54\%$ ACDBE goal

<u>1.54%</u> of car rental concessions purchases to be made with ACDBE vendors

109

109

QUESTIONS AND COMMENTS



Projected growth rate?

Feedback on the market area?

Barriers to ACDBE participation?

Opportunities for ACDBE participation at TLH?

110



Seminar Agenda Overview

- Welcome, TLH Update Ben Pingree
- DBE/ACDBE Training & Certification Darryl Jones
- DBE Overview and Report Kenneth Weeden
- ACDBE Overview and Report Kevin Weeden
- ACDBE Ach. & Future Opportunities Victoria Ray
- DBE Achievements & Future Opportunities Eric Houge
- · Active Participation



111



UPCOMING RFPs – ACDBE Opportunities

- Airport Terminal Advertising Concession: Local advertising sales, displays/monitor maintenance and advertising change outs
- Airport Rental Car Concessions: Transports, auto repairs/products & supplies, tires, janitorial, lawn care, towing and insurance
- Pre-Security Terminal Concessions: Specialty Retail, Massage Therapy, Shoeshine Services, etc.
- Airport Retail, Food & Beverage Operation: Goods and Services Providers





UPCOMING RFPs - ACDBE Opportunities

HOTEL DEVELOPMENT:

- Food and Beverage Services: Catering, restaurant operations, or supplying specialty food items.
- Retail Services: Operating gift shops, boutiques, or vending machines.
- Maintenance and Cleaning: Providing janitorial services, landscaping, or pest control.
- Technology Solutions: Offering IT support, Wi-Fi services, or security systems.
- Transportation Services: Shuttle services or car rental partnerships.
- **Event Management:** Organizing conferences, weddings, or other events hosted by the hotel.



113



UPCOMING RFPs – ACDBE Opportunities

CONVENIENCE STORE/GAS STATION (Travel Plaza):

- Retail Supply: Providing snacks, beverages, or other convenience store items.
- Fuel Services: Maintenance of fuel pumps or supply of fuel-related products.
- Automotive Services: Car wash operations or minor vehicle repairs.
- Advertising and Marketing: Managing promotional campaigns or signage.
- Facility Maintenance: Cleaning services, HVAC maintenance, or landscaping.
- · Technology Solutions: POS systems, security cameras, etc.





BENEFITS OF BECOMING ACDBE CERTIFIED

Increase Business Opportunities

- · Opens doors to contracting and concessions opportunities across the country
- Form partnerships with Prime Operators through the provision of goods and services, subcontracts or joint venture partnerships

Enhanced Market Visibility

- Business will be listed in the National DBE Directory a searchable listing which includes all certified ACDBE and DBE operators <u>DBE Directory (state.fl.us)</u>
- · Includes codes for business categories to assist non-ACDBE firms in locating ACDBE partners

Growth and Expansion Opportunities

- Many Primary Concessionaires operate in multiple airports, offering opportunities for expansion
- · "Word of Mouth" referrals help grow your business
- Networking Opportunities foster future business partnerships



115



ACDBE TIPS FOR SUCCESS

- Become ACDBE/DBE certified well in advance of competitive solicitations.
- Register with and monitor the City's Procurement Website (Bonfire https://talgov.bonfirehub.com/) for information and critical dates for active projects.
- Participate in pre-solicitation meetings for projects of interest and be sure to complete the sign-in sheet.
- Reach out to Airport contractors, concessionaires and consultants and introduce your firm and services provided.
- Attend public meetings or other community events to network with potential partners and consider attending the Airport Minority Advisory Council (AMAC) conference.
- · Be resourceful, proactive and stay in touch.





For more information about ACDBE, please contact:

Victoria Frances Ray, C.M.

Manager - Airport Properties & Business Development E-Mail: victoria.maleszewski@talgov.com

Office: (850) 891-7821 | FAX: (850) 891-7837



117



Seminar Agenda Overview

- Welcome, TLH Update Ben Pingree
- DBE/ACDBE Training & Certification Darryl Jones
- DBE Overview and Report Kenneth Weeden
- ACDBE Overview and Report Kevin Weeden
- ACDBE Achievements & Future Opportunities Victoria Ray
- DBE Achievements & Future Opportunities Eric Houge
- Active Participation





UPCOMING DBE OPPORTUNITIES

- Taxiway Bravo Rehabilitation: Airfield improvement project with opportunities for site contractors, electrical, and trucking contractors
- Airport Terminal Restroom Renovations: Interior renovations with opportunities for mechanical, general, and plumbing contractors
- Airport Architectural, Engineering, and Planning: Professional service opportunities for consulting firms to participate in Airport projects




119




DBE TIPS FOR SUCCESS

- Certification: Get DBE certified well in advance of competitive solicitations.
- **Procurement:** Register with and monitor the City's Procurement Website (Bonfire https://talgov.bonfirehub.com/) for information and critical dates for active projects.
- Participate: Attend pre-solicitation meetings for projects of interest and be sure to complete the sign-in sheet.
- **Network:** Reach out to Airport contractors and consultants and introduce your firm and services provided.













Seminar Agenda Overview

- Welcome, TLH Update Ben Pingree
- DBE/ACDBE Training & Certification Darryl Jones
- DBE Overview and Report Kenneth Weeden
- ACDBE Overview and Report Kevin Weeden
- ACDBE Achievements & Future Opportunities Victoria Ray
- DBE Achievements & Future Opportunities Eric Houge
- Active Participation

